

## Acoustic Panel Wood Wall Panel for Eco-Friendly and Aesthetically Pleasing Interiors

## **Basic Information**

- Place of Origin:
- Brand Name:
- Minimum Order Quantity: 100 pieces

MQ

Guangdong, China

- Packaging Details:
- Supply Ability:

• Price:

- \$21.99/pieces 100-499 pieces Pallet and carton box
- 5000 Piece/Pieces per Month

MAGIC CUBE



### **Product Specification**

<ul> <li>Warranty:</li> </ul>	1 Year
After-sale Service:	Online Technical Support, Other
Project Solution Capability:	3D Model Design, Others
Application:	School, Office Building
Design Style:	Modern
Product Name:	Wooden Slat Acoustic Panel
Acoustic Panel Type:	Wood Absorbing Panel
• Surface:	Wood Texture
• Size:	2400*600*21mm
Material:	MDF+Polyester Fiber
• Feature:	Sound-absorbing Effect
Description:	Decoration Akupanel Acoustic Panel
• Finish:	Painted

**Decorative Effect** 

polyester fiber acoustic wood slat panels,



### More Images

Advantage:

• Highlight:




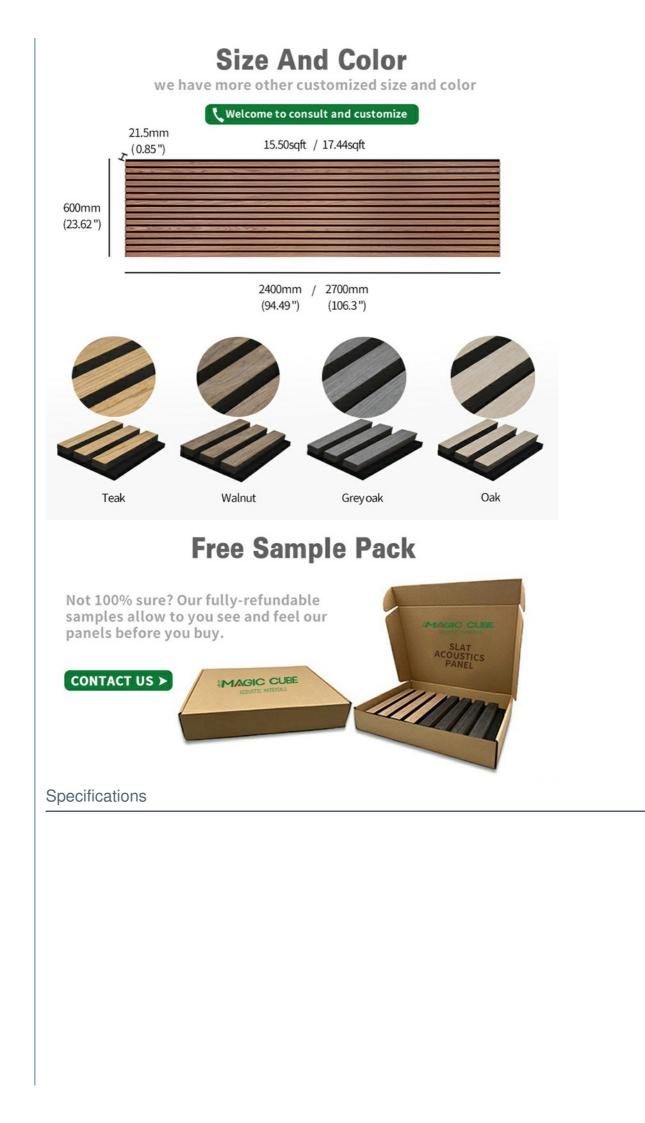
## **Products Description**

The Wood Slat Acoustic Panel is a product composed of Wood Slats and PET Acoustic Panel. It is a beautifully designed for both wall and ceiling decoration which boasts high-quality acoustic properties. The panels can be easily applied to both walls and ceilings - modern styling personified in every way. The Wood Slat Acoustic Panel causes a revolution in our way of acoustic materials, which is not only a superb replacement of high density product, like MDF, HDF, Chipboard, but also a good substitute of soft material, like wallpaper,

painting.

### **Details Images**







## **Introduction of Materials**

Polyester board - substrate - veneer

#### Acoustical felt

The felt is made from recycle plastic (bottles) The felt absorbs the sound waves and dampens the sound.

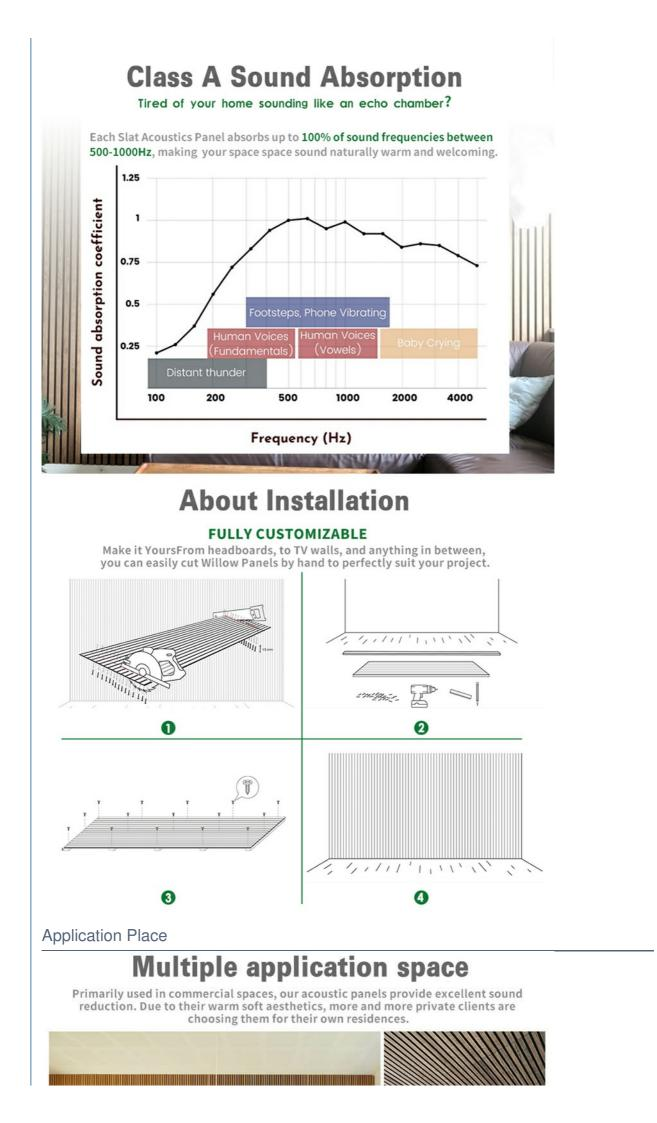
#### Surface

Wood from sustainable forestry

All the wood we use comes from sustainable forestry, which ensures that the forest can reproduce more trees than what is being cut.

#### -Slats

The core of the acoustics panel consists of a medium density fibreboard and is available in black or a natural colour. The slats create diffusion, which essentially means that they break the sound waves and thereby dampen the sound.





Our Factory

# Package&Transport



Company Profile

## **About the Company**

Magic Cube(MQ)Acoustics is a professional acous tic solution provider, integrating acoustic material manu facturing, architectural acoustical environment construction and industrial noise control.We are committed to the combination of Acoustics&Aesthetic,to offering our clients the best acoustic solution with high quality acoustic material.



The exhibition hall



In order to meet the higher needs of customers, we has introduced advanced production equip mentwhich has fully guaranteed product quality and tech-nology.After5 years of rapid develop ment, we has an annual output of more than 500, 000 square meters of various acoustic materials.



xion and sound insulation products. MAGIC CUBE Acoustics has focused on the R&D, production and sales of various sound absorption and sound insulation products. Our products have passed CE, ISO9001 & SGS certificate.MAGIC CUBE has more than a dozen patented acoustic technology products, and more than 30 dom stic and international test reports.



## **Team Activity**









## Exhibition



### FAQ

#### What do I need for installation?

For installation, you will need a drill and any appropriate fastening hardware. For example, if you're mounting into drywall (rather than studs), you'll want to purchase drywall anchors with the appropriate screws. Please note screws are not included with the panel.

Can I cut the panels?

Yes, absolutely. The panels are easy to cut using a handsaw or a circular saw. Simply measure twice and cut once!

#### Can I hang a TV from the panels?

We don't recommend hanging a TV directly from the panels, instead cut out a gap for the TV mount and mount it to your wall as you regularly would. From there, you can install the panels around the mount before hanging your TV from the mount.

How do I wash the panels?

The best way to wash the slats is with a well-wrung cloth or duster. If you ever want to clean the felt between the slats, simply use a vacuum. For more information, please feel free to contact us.

Guangzhou Mq Acoustic Materials Co., Ltd				
Q	18022418653	sales002@mq-acoustics.com	e	acousticpanelwalls.com
KeZhu Business Building, ZhuJi Road, TianHe District, GuangZhou, China				